

20' Collapsible Flat Rack Container and 40' Collapsible Flat Rack Container

Although flat rack containers are primarily meant for overwidth (width greater than 2.35m or 7'8") and heavyweight cargo, both overwidth and overheight cargo can be loaded on flat rack containers due to its open construction. The specially reinforced bottom construction can sustain the high pressure of heavyweight cargo. Numerous high load capacity lashing rings are installed on the corner posts, top-side rails and bottom-side rails for lashing and bracing of the cargo.



Commodities commonly shipped in the flat rack container include machinery, industrial boilers, tractors, parts packed in cases, steel tubes, steel pipes, steel bars and cables.

20' Collapsible Flat Rack Container

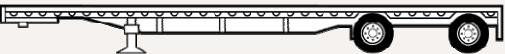
| Description | Metric | U.S. |
|------------------|-----------|-----------|
| Payload (Weight) | 31,260 kg | 68,917 lb |
| Tare Weight | 2,740 kg | 6,041 lb |
| Max Gross Weight | 34,000 kg | 74,957 lb |
| Internal Length | 6.040 m | 19'10" |
| Internal Width | 2.230 m | 7'4" |
| Internal Height | 2.230 m | 7'4" |
| External Length | 6.058 m | 19'11" |
| External Width | 2.438 m | 8'0" |
| External Height | 2.591 m | 8'6" |

40' Collapsible Flat Rack Container

| Description | Metric | U.S. |
|------------------|--------------------|-------------------|
| Payload (Weight) | 31,260 - 40,050 kg | 68,920- 88,300 lb |
| Tare Weight | 2,600 - 2,820 kg | 5,732- 6,217 lb |
| Max Gross Weight | 30,000 - 45,000 kg | 66,140- 99,210 lb |
| Internal Length | 12.054 m | 39'7" |
| Internal Width | 2.230 m | 7'4" |
| Internal Height | 1.955 m | 6'5" |
| External Length | 12.192 m | 40'0" |
| External Width | 2.438 m | 8'0" |
| External Height | 2.591 m | 8'6" |



Flatbed



This trailer accommodates freight with the maximum legal weight and dimensions shown below.

Max. Freight Weight

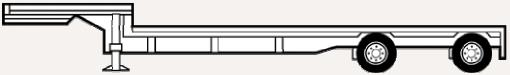
48.000 lbs.

Maximum Freight Dimensions

Length 48 feet

Width 8.5 feet (102") Height 8.5 feet (102")

Single-Drop Deck (aka Stepdeck)



This trailer accommodates freight with the maximum legal weight and dimensions shown below.

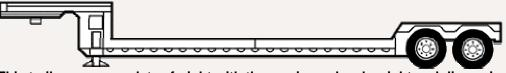
Max. Freight Weight

48,000 lbs.

Maximum Freight Dimensions

| Main Deck | Max. Dims. | Front Deck | Max. Dims. |
|-----------|-----------------|------------|-----------------|
| Length | 37 feet | Length | 11 feet |
| Width | 8.5 feet (102") | Width | 8.5 feet (102") |
| Height | 10 feet (120") | Height | 8.5 feet (102") |

Double-Drop Deck



This trailer accommodates freight with the maximum legal weight and dimensions shown below.

Max. Freight Weight

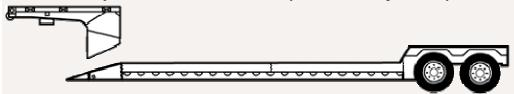
45,000 lbs.

Maximum Freight Dimensions

| Main Deck | Max. Dims. | Front Deck | Max. Dims. | Rear Deck | Max. Dims. |
|--------------|---------------------|---------------|--------------------|--------------|--------------------|
| Length | 29 feet | Length | 10 feet | Length | 9 feet |
| Width | 8.5 feet (102") | Width | 8.5 feet (102") | Width | 8.5 feet (102") |
| Height | 11.5 feet (138") | Height | 8.5 feet (102") | Height | 10 feet (120") |



Double-Drop w/Detachable Deck (aka Lowboy, RGN)



This trailer accommodates freight with the maximum legal weight and dimensions shown below.


Max. Freight Weight

44,000 lbs.

Maximum Freight Dimensions

| Main Deck | Max. Dims. | Front Deck | Max. Dims. | Rear Deck | Max. Dims. |
|-----------|-----------------|------------|-----------------|-----------|-----------------|
| Length | 29 feet | Length | 10 feet | Length | 9 feet |
| Width | 8.5 feet (102") | Width | 8.5 feet (102") | Width | 8.5 feet (102") |
| Height | 12 feet (144") | Height | 8.5 feet (102") | Height | 10 feet (120") |

Enclosed Box Trailer (aka Dry Van)



This trailer accommodates freight with the maximum legal weight and dimensions shown below.

Max. Freight Weight

45,000 lbs.

Maximum Freight Dimensions

Length 52.5 feet

Width 8 feet 5 inches (100") Height 9 feet 2inches (110")

Stretch Flatbed



This trailer accommodates freight with the maximum legal weight and dimensions shown below.

Max. Freight Weight

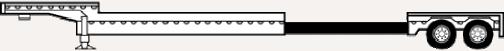
45,000 lbs.

Maximum Freight Dimensions

Length 45-80 feet Width 8 feet (96") Height 8.5 feet (102")



Stretch Single-Drop Deck



This trailer accommodates freight with the maximum legal weight and dimensions shown below.

Max. Freight Weight

43,000 lbs.

Maximum Freight Dimensions

| Main Deck | Max. Dims. | Front Deck | Max. Dims. |
|-----------|----------------|------------|-----------------|
| Length | 38-63 feet | Length | 10 feet |
| Width | 8 feet (96") | Width | 8 feet (96") |
| Height | 10 feet (120") | Height | 8.5 feet (102") |

Stretch Double-Drop Deck - 2 or 3 axle (depending on weight)



This trailer accommodates freight with the maximum legal weight and dimensions shown below.

Max. Freight Weight

40,000 lbs.

Maximum Freight Dimensions

| Main Deck | Max. Dims. | Front Deck | Max. Dims. | Rear Deck | Max. Dims. |
|--------------|---------------------|---------------|--------------------|--------------|--------------------|
| Length | 29-50 feet | Length | 10 feet | Length | 9 feet |
| Width | 8.5 feet (102") | Width | 8.5 feet (102") | Width | 8.5 feet (102") |
| Height | 11.5 feet (138") | Height | 8.5 feet (102") | Height | 10 feet (120") |